Quick Reference Guide

Version 1.0 March 2019

ProSuite[™] and the Property Transfer Tax Return V31





ProSuite[™] and the Property Transfer Tax Return V31

The purpose of this document is to provide an understanding of the Property Transfer Tax Return ("the PTT Return"); how it works with ProSuite; and the data that ProSuite uses to populate the Property Transfer Tax Return V31.

Table of Contents

lı	ntroduction and General Information	3
R	ecommended Best Practices	4
	Setting the Exemption Code	4
	Adobe Acrobat - Trust This Document	4
Ρ	rosuite Data Population	6
	Part A – Purchaser / Transferee Including Schedule A - Additional Purchaser / Transferees and Schedule D Directors of Corporation	
	Part C – Vendor / Transferor Information Including Schedule B Additional Vendor / Transferors	
	Part D – Description of Property and Transfer Including Schedule C Additional Description of Property and Transfer	11
	Part E – Terms	13
	Part H – Proportional Principal Residence Information	14
	Part I – Property Transfer Tax (PTT) Calculation	16
	Part J – Funds Transfer Authorization	17
	Part L – Certification	18
	Schedule A - Additional Purchasers / Transferees	19
	Schedule B - Additional Vendors / Transferors	19
	Schedule C – Additional Description of Property and Transfer	19
	Schedule D – Directors of Corporation	19





Introduction and General Information

The Property Transfer Tax Return is created and maintained by the Property Transfer Tax Department. The Property Transfer Tax Department has created guides for the completion of the return, which can be accessed using the yellow buttons available at the top of the PTT Return.



It is a complex document containing a large variety of scripts that run in the background. The script makes fields editable, performs calculations, and adds schedules, all based upon specific selections made by the party completing the form. For example, the selection made in the *Are you claiming an exemption?* drop-down field affects many of the fields on the form as well as the calculations that are performed in Part I – Property Transfer Tax (PTT) Calculation.

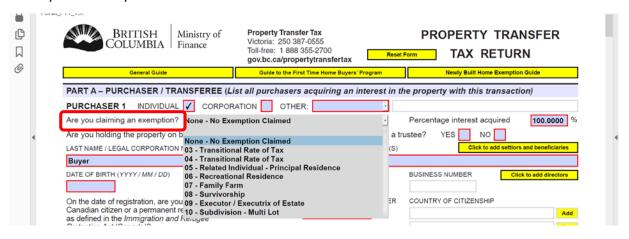




Recommended Best Practices

Setting the Exemption Code

The changes introduced in Version 31 of the PTT Return resulted in different functionalities than in previous versions. To accommodate those changes, when the form is generated from ProSuite, specific fields are set as editable so as to require the least amount of editing for the majority of transactions. This means that the exemption setting on the generated document will not always correspond to which fields are editable and which are not. To ensure that all fields that should be editable are editable, reselect the data appearing in the *Are you claiming an exemption?* dropdown field.



Adobe Acrobat - Trust This Document

Introduction of Version 31 of the PTT Return also revealed a potential issue with Adobe Acrobat that can cause original correct data from Prosuite to be compromised or no data to appear in the PTT Return. When the form is generated, a yellow bar may appear at the top of the document indicating that "Data from this site is blocked to avoid potential security risks". There is an Options button on the right that contains the options Trust This Document One Time Only or Trust This Document Always.



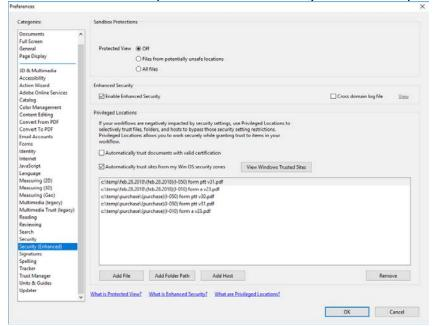
Selecting Trust This Document Always appears to resolve the issue.

However, it is possible that selecting this option does not permanently solve the issue and the yellow bar will continue to be displayed each time the PTT Return is generated. If this is the case, the following steps may resolve the issue:

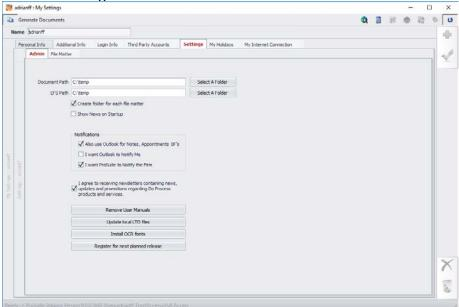




- 1. Open a PDF with Acrobat.
- 2. Menu > Edit > Preferences > Security (Enhanced). Note: This screen could take some time to open if there are many entries. Be patient.



- 3. Delete everything in the list by clicking the *Remove* button and holding down the *Enter* key.
- 4. Click Add Folder Path and add the Directory that you keep all of the ProSuite files in (e.g. Document Path in ProSuite). The Document Path can be found on the Settings tab in the User Profile.



Note: This is especially important if documents are stored on a network drive. (e.g. a path like: "Z:")





Prosuite Data Population

The majority of the data that is required in the PTT Return will be captured within a ProSuite file and will populate the PTT Return when it is generated. All data should be reviewed once the form has been generated. Any data not populated from ProSuite must be entered directly on the PTT Return once it has been generated.

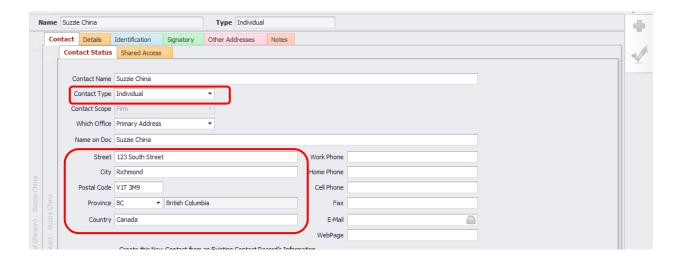
This section provides detail on exactly which data populates the PTT Return.

Part A – Purchaser / Transferee Including Schedule A - Additional Purchasers / Transferees and Schedule D Directors of Corporation

With the exception of the data contained in the field on the PTT Return labelled *Are you claiming an exemption?* which comes from the Land Value tab, the data for this section of the PTT Return comes from the Contact record as well as the Buyer record within the file.

Contacts: A Contact record is required for each Buyer added to a ProSuite file. The following information from the Contact record populates the following fields of Part A – Purchaser / Transferee on the PTT Return:

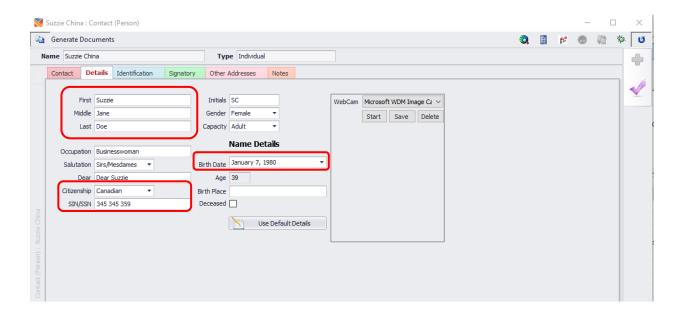
CONTACT TAB	PTT RETURN
Contact Type	INDIVIDUAL or CORPORATION
	checkbox
Street	ADDRESS (Apt. No., Street No./Name,
	PO Box, RR)
City	CITY
Postal Code	POSTAL/ZIP CODE
Province	PROVINCE/TERRITORY/STATE
Country	COUNTRY







DETAILS TAB	PTT RETURN
First	GIVEN NAME(S)
Middle	GIVEN NAME(S)
Last	LAST NAME/LEGAL CORPORATION
	NAME
Citizenship	COUNTRY OF CITIZENSHIP
SIN/SSN	SOCIAL INSURANCE NUMBER
Birthdate	DATE OF BIRTH (YYYY/MM/DD)



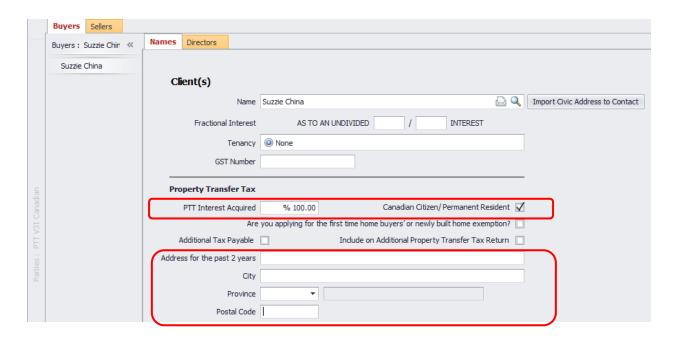
Buyers: The following information from the Names tab of the Buyer record populates the following fields of Part A – Purchaser / Transferee on the PTT Return:

NAMES TAB	PTT RETURN
PTT Interest Acquired	Percentage interest acquired
Canadian Citizen/Permanent Resident	Field 1: On the date of registration, are
Note: If this field is selected, the Yes checkbox in <u>Field 1</u> will be checked. If this field is not selected, the No checkbox in <u>Field 1</u> will be checked. Note: If the Citizenship field on the Contact record is set to Canadian, this field will be selected by default.	you a Canadian citizen or a permanent resident as defined in the <i>Immigration</i> and <i>Refugee Protection Act</i> (Canada)?
If this field is selected, no data will populate <u>Field 2</u> on the PTT Return. If this field is not selected, then <u>Field 2</u> will be populated based on the contents of the Citizenship field on the Contact record.	Field 2: COUNTRY OF CITIZENSHIP





Address for the past 2 years	PREVIOUS ADDRESS FOR THE LAST TWO YEARS (Apt. No., Street No./Name, PO Box, RR)
City	CITY
Province	PROVINCE/TERRITORY/STATE
Postal Code	POSTAL/ZIP CODE







Π_V31		
BRITISH Ministry of COLUMBIA Finance	Property Transfer Tax Victoria: 250 387-0555 Toll-free: 1 888 355-2700 gov.bc.ca/propertytransfertax	PROPERTY TRANSFER TAX RETURN
General Guide	Guide to the First Time Home Buyers' Program	Newly Built Home Exemption Guide
PART A - PURCHASER / TRANSFEREE (List all purchasers acquiring an interest in	the property with this transaction)
PURCHASER 1 INDIVIDUAL V CORPO	DRATION OTHER:	
Are you claiming an exemption? None - No E	xemption Claimed	Percentage interest acquired 100.0000 %
Are you holding the property on behalf of a par	rtnership? YES NO Are you a	trustee? YES NO
LAST NAME / LEGAL CORPORATION NAME	GIVEN NAME(S)	Click to add settlors and beneficiaries
China	Suzzie Jane	
DATE OF BIRTH (YYYY / MM / DD) 1980/01/07	INDIVIDUAL TAX NUMBER	BUSINESS NUMBER Click to add directors
On the date of registration, are you a Canadian citizen or a permanent resident as defined in the <i>Immigration and Refugee Protection Act</i> (Canada)?	SOCIAL INSURANCE NUMBER 345345359	COUNTRY OF CITIZENSHIP Add Clear
If you are a confirmed BC Provincial Nominee (F provide your BC PN certificate number?		u claiming a BC PN exemption? YES NO
Do you intend to use the transferred property a ADDRESS (Apt. No., Street No./Name, PO Box, RR)		CITY
123 South Street		Richmond
PROVINCE/TERRITORY/STATE	POSTAL/ZIP CODE	COUNTRY
British Columbia	V1T 3M9	CANADA -
PREVIOUS ADDRESS FOR THE LAST TWO YEARS (A	Apt. No., Street No./Name, PO Box, RR)	CITY
PROVINCE/TERRITORY/STATE	POSTAL/ZIP CODE	COUNTRY

Part C – Vendor / Transferor Information Including Schedule B Additional Vendors / Transferors

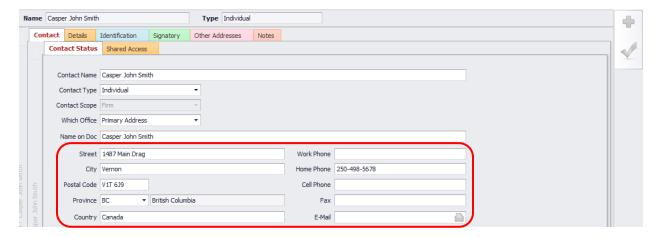
The data for this section of the PTT Return comes from the Contact record as well as the Seller record within the file.

Contacts: A Contact record is required for each Seller added to a ProSuite file. The following information from the Contact record populates the following fields of Part C – Vendor / Transferor on the PTT Return:

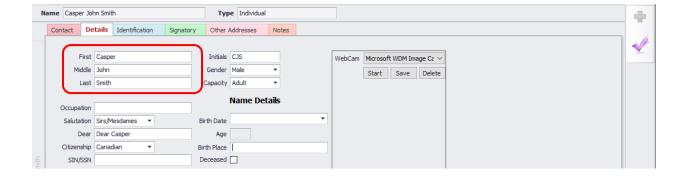
CONTACT TAB	PTT RETURN
Street	ADDRESS (Apt. No., Street No./Name,
	PO Box, RR)
City	CITY
Postal Code	POSTAL/ZIP CODE
Province	PROVINCE/TERRITORY/STATE
Country	COUNTRY
Home Phone or Cell Phone	TELEPHONE NUMBER







DETAILS TAB	PTT RETURN
First	GIVEN NAME(S)
Middle	GIVEN NAME(S)
Last	LAST NAME/LEGAL CORPORATION
	NAME

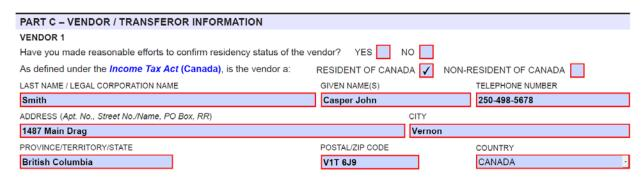


Sellers: The following information from the Names tab of the Seller record populates the following fields of Part C – Vendor / Transferor Information on the PTT Return:

NAMES TAB	PTT RETURN
Residency	Field 1: RESIDENT OF CANADA
Note: If Unknown is selected neither Field 1 nor Field 2 checkbox will be populated; if Resident is selected Field 1 checkbox will be populated; and if Non Resident is selected Field 2 check box will be populated	Field 2: NON-RESIDENT OF CANADA



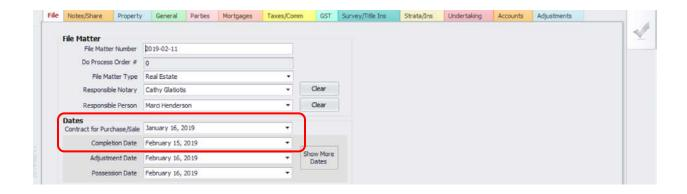




Part D – Description of Property and Transfer Including Schedule C Additional Description of Property and Transfer

The data for this section of the PTT Return comes from the File tab; the Legal and Land Value subtabs of the Property tab; and the General tab within the file.

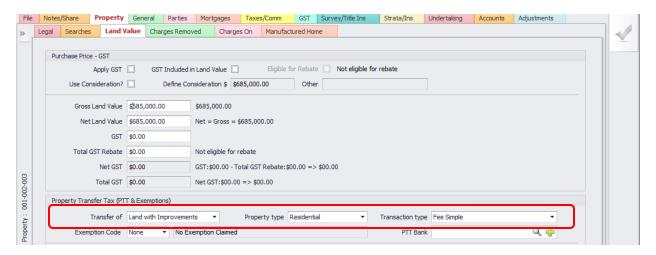
FILE TAB - Dates	PTT RETURN
Contract for Purchase/Sale	2. DATE OF INTERIM AGREEMENT OR CONTRACT
Completion Date	1. DATE TRANSACTION WAS
·	COMPLETE



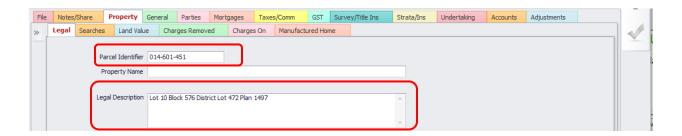
LAND VALUE TAB	PTT RETURN
Transfer of	3. TRANSFER OF
Property type	4. PROPERTY TYPE
Transaction type	5. TRANSACTION TYPE



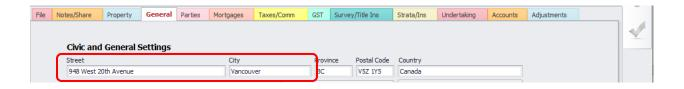




LEGAL TAB	PTT RETURN
Parcel Identifier	6. PARCEL IDENTIFIER NUMBER (PID)
Legal Description	7. LEGAL DESCRIPTION

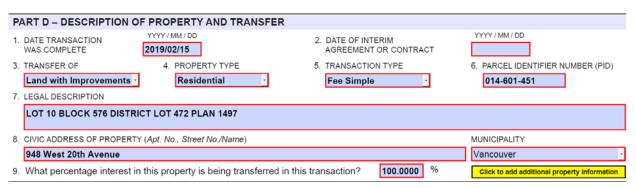


GENERAL TAB	PTT RETURN	
Street	8. CIVIC ADDRESS OF PROPERTY	
	(Apt. No., Street No./Name)	
City	8. MUNICIPALITY	









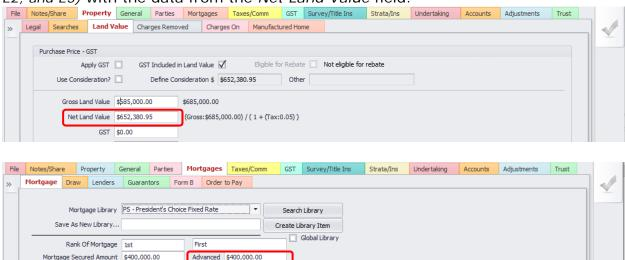
Please Note: Item 9 "What percentage interest in this property is being transferred in this transaction?" is populated with 100.0000 by default when the PTT return is generated. This is an editable field and can be changed if required.

Part E - Terms

Mortgage Reference Number

The data for this section of the PTT Return comes from the *Net Land Value* field of the Land Value subtab of the Property tab and the *Advanced* field of the Mortgage subtab of the Mortgages tab within the file. Based on the data entered in these fields, ProSuite:

- 1. Performs a calculation and populates the field of the PTT form labelled 1. Funds with the value of the calculation; and
- 2. Populates the field of the PTT form labelled *2. Financing* with the data from the *Advanced* field located on the Mortgages tab.
- 3. Populates the field of the PTT form labelled *GROSS PURCHASE PRICE* (total of E1, E2, and E3) with the data from the *Net Land Value* field.

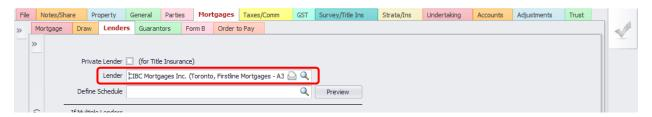






Note: The above noted fields are initially populated from ProSuite. Changes made to the form after it has been generated may trigger the script contained in the form to perform new calculations which may affect the content of these fields.

The data populating the field of the PTT form labelled 6. LENDER NAME is pulled from the Lender field of the Lender subtab of the Mortgages tab within the ProSuite file.



PROPERTY TRANSFER TAX RETURN V31 AS GENERATED FROM PROSUITE



Part H - Proportional Principal Residence Information

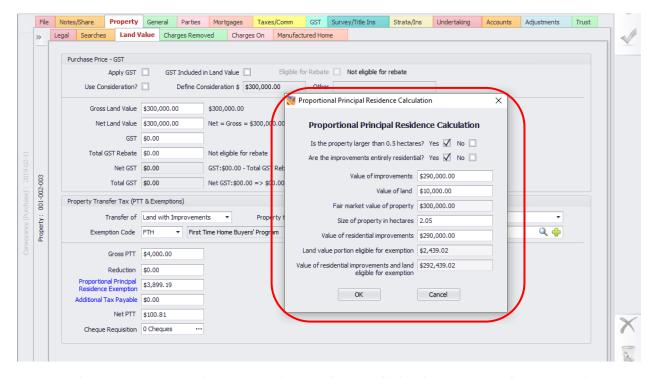
The data for this section of the PTT Return comes from the fields of the Proportional Principal Residence Calculation window on the *Land Value* subtab of the *Property* tab.

LAND VALUE TAB/Proportional Principal Residence Calculation window	PTT RETURN
Is the property larger than 0.5	1. Is the property larger than 0.5
hectares?	hectares (1.24 acres)
Are the improvements entirely	2. Are the improvements entirely
residential?	residential?
Value of improvements	3. Value of improvements
Value of Land	4. Value of land
Fair market value of property	5. Fair market value of property
Size of property in hectares	6. Size of property in hectares



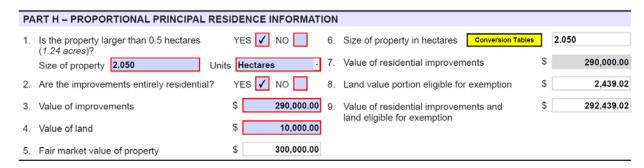


Value of residential improvements	7. Value of residential improvements
Land value portion eligible for	8. Land value portion eligible for
exemption	exemption
Value of residential improvements and	9. Value of residential improvements
land eligible for exemption	and land eligible for exemption
	Note: The above noted fields are initially
	populated from ProSuite. Changes made to
	the form after it has been generated may
	trigger the script contained in the form to
	perform new calculations which may affect
	the content of these fields.



Note: The Proportional Principal Residence Calculation window is only available in ProSuite if it is applicable to your transaction. See the Property Transfer Tax Return Guides for more details.

PROPERTY TRANSFER TAX RETURN V31 AS GENERATED FROM PROSUITE



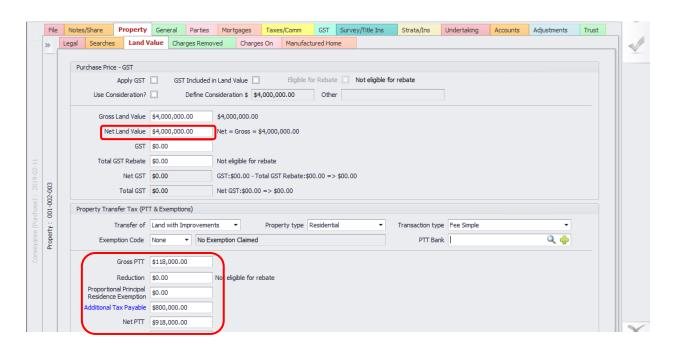




Part I - Property Transfer Tax (PTT) Calculation

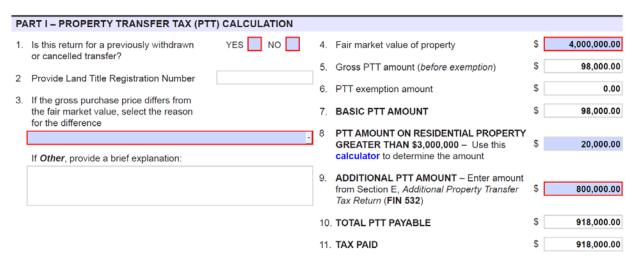
The data for this section of the PTT Return comes from the fields of the Land Value subtab of the Property tab.

LAND VALUE TAB	PTT RETURN
Net Land Value	4. Fair market value of property
Gross PTT	5. Gross PTT amount (before
	exemption)
Reduction	6. PTT exemption amount
Proportional Principal Residence	6. PTT exemption amount
Exemption (when applicable to the file)	
Net PTT	7. BASIC PTT AMOUNT
Note: When required, the portion of the PTT	8. PTT AMOUNT ON RESIDENTIAL
amount on residential property greater than	PROPERTY GREATER THAN
\$3,000,000 is calculated and included in	\$3,000,000
the amount displayed in the Gross PTT field and populated onto the PTT form	
Additional Tax Payable (when applicable	9. ADDITIONAL PTT AMOUNT
to the file)	7. ADDITIONAL FIT AMOUNT
Net PTT	10. TOTAL PTT PAYABLE
Net PTT	11.TAX PAID
	Note: The above noted fields are initially
	populated from ProSuite. Changes made to
	the form after it has been generated may
	trigger the script contained in the form to
	perform new calculations which may affect
	the content of these fields.





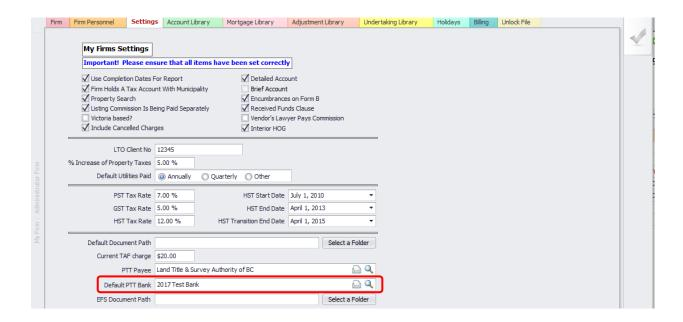




Part J - Funds Transfer Authorization

The data for this section of the PTT Return comes from the My Firm default settings.

SETTINGS TAB	PTT RETURN
Default PTT Bank	ACCOUNT NAME
Note 1: You must be a firm administrator to access the My Firm window Note 2: If the field is left blank then the	
data can be manually entered on the PTT form	





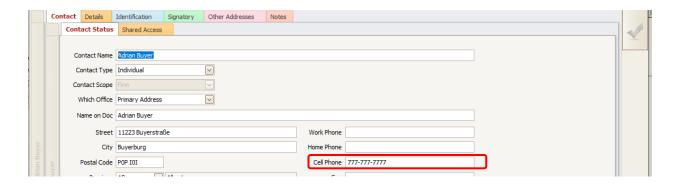


PART J – FUNDS TRANSFER AUTHORIZATION	
ACCOUNT NAME	ACCOUNT OWNER
2017 Test Bank	
By application of my electronic signature, I certify that the transferee has signed and been provided with the original or a copy of this return and I authorize transfer of the amount indicated as property transfer tax payal to the Minister of Finance on behalf of the listed purchaser(s)/transferee	ble

Part L - Certification

The data for this section of the PTT Return comes from the Contact record for the buyer.

CONTACT TAB	PTT RETURN
Home Phone or Cell Phone	TELEPHONE NUMBER



PROPERTY TRANSFER TAX RETURN V31 AS GENERATED FROM PROSUITE

PART L – CERTIFICATION IMPORTANT – This portion of the return must be signed by ALL purchaser(s)/transferee(s) I certify and declare that the information given in this return is complete and correct in all respects. I acknowledge that there are penalties for tax avoidance or providing false information. These penalties may include double the tax, tax plus interest and a fine and/or up to two years imprisonment. Freedom of Information and Protection of Privacy Act (FOIPPA) – The personal information on this form is collected for the purpose of administering the Property Transfer Tax Act under the authority of section 26(a) of the FOIPPA. Questions about the collection or use of this information can be directed to the Director, Property Transfer Tax, PO Box 9427 Stn Prov Govt, Victoria, BC V8W 9V1 (telephone: Victoria at 250 387-0555 or toll-free at 1 888 355-2700). PURCHASER 1 SIGNATURE TELEPHONE NUMBER (Daytime) DATE SIGNED YYYY MM DD TTT7-TTT7-TTTT TELEPHONE NUMBER (Daytime) DATE SIGNED YYYY MM DD X

CONSENT – I consent that the information provided on this return may be verified by accessing relevant records held by the Home Owner Grant Office, the Land Title and Survey Authority of British Columbia (LTSA), BC Assessment (BCA), the ministry responsible for the BC Provincial Nominee Program and other sources as required. Updated property information is provided to the LTSA, BCA and Canada Revenue Agency.





Schedules to the Property Transfer Tax Return V31

Schedule A - Additional Purchasers / Transferees

Schedule A will be produced automatically as part of the PTT return when there are more than two buyers in a ProSuite file. One schedule will be produced for each additional buyer to a maximum of six schedules. Data populates the schedule in the same manner as set out in Part A – Purchaser / Transferee above.

Schedule B - Additional Vendors / Transferors

Schedule B will be produced automatically as part of the PTT return when there are more than two sellers in a ProSuite file. A single schedule will be produced and will include details for a maximum of six sellers. Data populates the schedule in the same manner as set out in Part C – Vendor / Transferor Information above.

Schedule C – Additional Description of Property and Transfer

Schedule C will be produced automatically as part of the PTT return when there is more than one property in a ProSuite file. Each schedule will accommodate three properties and a maximum of two schedules will be produced. Data from the Legal tab in ProSuite populates this schedule.

Schedule D - Directors of Corporation

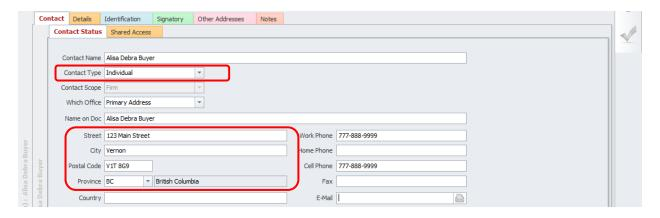
Schedule D will be produced automatically as part of the PTT return when the buyer is a corporation and directors are entered in ProSuite. The schedule will accommodate two directors and a maximum of two schedules will be produced. The data for this section of the PTT Return comes from the Contact record.

A Contact record is required for each Director added to a ProSuite file. The following information from the Contact record of each Director populates the following fields of Schedule D Directors of Corporation attached to the PTT Return:

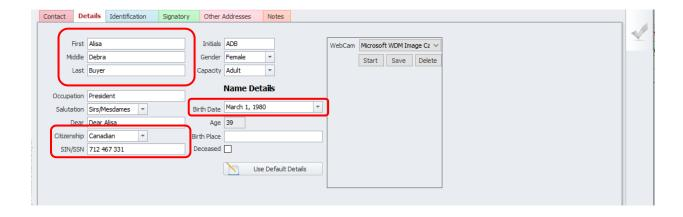
CONTACT TAB	PTT RETURN
Contact Type	INDIVIDUAL or CORPORATION
	checkbox
Street	ADDRESS (Apt. No., Street No./Name,
	PO Box, RR)
City	CITY
Postal Code	POSTAL/ZIP CODE
Province	PROVINCE/TERRITORY/STATE
Country	COUNTRY







DETAILS TAB	PTT RETURN
First	GIVEN NAME(S)
Middle	GIVEN NAME(S)
Last	LAST NAME/LEGAL CORPORATION
	NAME
Citizenship	COUNTRY OF CITIZENSHIP
SIN/SSN	SOCIAL INSURANCE NUMBER
Birthdate	DATE OF BIRTH (YYYY/MM/DD)







SCHEDULE D AS GENERATED FROM PROSUITE

DIRECTOR 1		
INDIVIDUAL 🗸 CORPORATION 🔲 OTHER:	F	
LAST NAME / LEGAL CORPORATION NAME	GIVEN NAME(S)	DATE OF BIRTH (YYYY/MM/DD)
Buyer	Alisa Debra	1980/03/01
On the date of registration, are you a Canadian citize	en or a	COUNTRY OF CITIZENSHIP
permanent resident as defined in the <i>Immigration an Protection Act</i> (Canada)?	nd Refugee YES NO	· Add
SOCIAL INSURANCE NUMBER	BUSINESS NUMBER	Canada Clear INDIVIDUAL TAX NUMBER
712467331		
ADDRESS (Apt. No., Street No./Name, PO Box, RR)		CITY
123 Main Street		Vernon
PROVINCE/TERRITORY/STATE	POSTAL/ZIP CODE	COUNTRY
British Columbia	V1T 8G9	-
DIRECTOR 2		
DIRECTOR 2		
DIRECTOR 2 INDIVIDUAL CORPORATION OTHER:	- I	
	GIVEN NAME(S)	DATE OF BIRTH (YYYY/MM/DD)
INDIVIDUAL CORPORATION OTHER:		DATE OF BIRTH (YYYY/MM/DD) 1960/01/01
INDIVIDUAL CORPORATION OTHER:	GIVEN NAME(S) Arina Evie en or a	
INDIVIDUAL CORPORATION OTHER: LAST NAME / LEGAL CORPORATION NAME Buyer On the date of registration, are you a Canadian citize permanent resident as defined in the Immigration are	GIVEN NAME(S) Arina Evie	1960/01/01 COUNTRY OF CITIZENSHIP Add
INDIVIDUAL CORPORATION OTHER: LAST NAME / LEGAL CORPORATION NAME Buyer On the date of registration, are you a Canadian citize permanent resident as defined in the Immigration ar Protection Act (Canada)?	GIVEN NAME(S) Arina Evie en or a nd Refugee YES NO	COUNTRY OF CITIZENSHIP Burundi Clear
INDIVIDUAL CORPORATION OTHER: LAST NAME / LEGAL CORPORATION NAME Buyer On the date of registration, are you a Canadian citize permanent resident as defined in the Immigration ar Protection Act (Canada)?	GIVEN NAME(S) Arina Evie en or a nd Refugee YES NO	COUNTRY OF CITIZENSHIP Burundi Clear
INDIVIDUAL CORPORATION OTHER: LAST NAME / LEGAL CORPORATION NAME Buyer On the date of registration, are you a Canadian citize permanent resident as defined in the Immigration ar Protection Act (Canada)? SOCIAL INSURANCE NUMBER	GIVEN NAME(S) Arina Evie en or a nd Refugee YES NO	Burundi INDIVIDUAL TAX NUMBER
INDIVIDUAL CORPORATION OTHER: LAST NAME / LEGAL CORPORATION NAME Buyer On the date of registration, are you a Canadian citize permanent resident as defined in the Immigration ar Protection Act (Canada)? SOCIAL INSURANCE NUMBER ADDRESS (Apt. No., Street No./Name, PO Box, RR)	GIVEN NAME(S) Arina Evie en or a nd Refugee YES NO	1960/01/01 COUNTRY OF CITIZENSHIP Burundi INDIVIDUAL TAX NUMBER CITY
INDIVIDUAL CORPORATION OTHER: LAST NAME / LEGAL CORPORATION NAME Buyer On the date of registration, are you a Canadian citize permanent resident as defined in the Immigration are Protection Act (Canada)? SOCIAL INSURANCE NUMBER ADDRESS (Apt. No., Street No./Name, PO Box, RR) 5678 Main Street	GIVEN NAME(S) Arina Evie en or a nd Refugee YES NO BUSINESS NUMBER	Burundi Clear INDIVIDUAL TAX NUMBER CITY Armstrong